


STRO METAL CRAFT STELLAR \star CRAFT

763-777-8087 stellarcraftmetals.com



# ALTAIR PERFORATED PANELS



These cost effective, vertical support panels are formed to created rigidity and strength to meet code for parking structures and building facades. Aluminum perforated metal patterns come in a variety of shapes and sizes for a truly unique facade.

## **CONTACT US**

stellarcraftmetals.com

763-777-8087

sales@stellarcraftmetals.com



STRO METAL CRAFT STELLAR \* CRAFT 763-777-8087 stellarcraftmetals.com

# **STANDARDS AND CODES**


- International Building Code, 2012 ed.
- Minnesota State Building Code, 2015 ed.
- The Society for Protective Coatings
- The Aluminum Association, Inc.
- American Architectural Manufacturers Association
- American Society for Testing & Materials
- American Welding Society
- Americans with Disabilities Act Accessibility Guidelines

## **STRUCTURAL PERFORMANCE**

Wind load per IBC 2012, ASCE-7/10 40 PSE and 60 PSE.

Deflection of aluminum panels to be L/60 max. Deflection of panel framing members to be L/175 max.

Thermal Movements: Allow for thermal movements from ambient and surface temperature changes acting on exterior metal fabrications by preventing buckling, opening of joints, overstressing of components, failure of connections, and other detrimental effects.







# **CONTACT US**

astrometalcraft.com

763-777-8087

chris.r@astrometalcraft.com

ASTRO METAL CRAFT STELLAR \* CRAFT 763-777-8087 stellarcraftmetals.com

stottarerartmetats.com	
PRODUCT DESCRIPTION	
GENERAL	PRODUCTS
<ul> <li>WORK INCLUDED:</li> <li>Provide aluminum panels in lengths per approved engineering drawings.</li> <li>Prefabricated perforated aluminum screen</li> <li>Mounting components and accessories</li> <li>Mechanical fasteners</li> </ul>	<ul> <li>MATERIALS:</li> <li>Aluminum Plate: ASTM B209, 5052-H32 Alloy</li> <li>Aluminum Tube Supports: ASTM B221, 6061-T6 Alloy</li> <li>Aluminum Component Fasteners: Stainless Steel</li> </ul>
<ul> <li>SUBMITTALS:</li> <li>Material description and installation instructions.</li> <li>Shop Drawings</li> </ul>	<ul> <li>FINISHES:</li> <li>Clear anodized finish</li> <li>High performing organic fluoropolymer finish</li> </ul>
<ul> <li>Samples for Initial Selection</li> <li>OUALITY ASSURANCE: <ul> <li>Comply with Standards and Codes listed in Article 1.02 REFERENCES.</li> <li>Welding Qualifications: Qualify procedures and personnel according to AWS D1.2/D1.2M, for aluminum.</li> </ul> </li> </ul>	<ul> <li>FABRICATION</li> <li>SPECIFIER: Perforations, including distance between perforations (NOT less than the thickness of the aluminum plate). NOT more than 10 different sizes and shapes of perforations are allowed. MAXIMUM size of any perforation cannot exceed 2 ½ in.</li> <li>Vertical Supports: Rectangular Tube - 6 x 2 x .125</li> </ul>
<ul> <li>WARRANTY:</li> <li>Anodized coating warranty</li> <li>High-performance organic coatings warranty</li> </ul>	<ul> <li>Clips: Angle 3 x 3 x .188</li> <li>Panel: Sheet .125"</li> </ul> EXECUTION
,	EXECCIÓN
DELIVERY, STORAGE, AND HANDLING. Deliver materials to the job site in good condition. Purchaser to store in clean, dry location properly protected against damage to finished surfaces. Store away from uncured concrete, masonry, or stucco.	<ul> <li>PROJECT CONDITIONS:</li> <li>Verify locations of walls and other construction contiguous with metal fabrications by field measurements.</li> <li>Indicate field measurements on final shop drawings.</li> <li>Where field measurements cannot be made without delaying the Work, guarantee dimensions and proceed with fabrication of products without field measurements.</li> <li>Coordinate construction with other trades to ensure that actual dimensions correspond to guaranteed dimensions</li> <li>Examine substrates, areas, and conditions with installer present where indicated</li> </ul>



STELLAR 🔆 CRAFT 563-7763-777-8087 stellarcraftmetals.com

### **DESIGN OPTION EXAMPLES**


# **OPTIONS**

#### MANUFACTURING REQUIREMENTS:

- Minimum Opening Size to be equal to or greater than material thickness.
- Material between openeings must be equal to or greater than material thickness.
- Maximum Material Thickness not to exceed 0.314" (8mm).
- Maximum Material Width not to exceed 60"
- Maximum Material Length not to exceed 144"

#### **PATTERN LIBRARY:**

- Patterns are limitless with custom tooling.
- Standard tooling options can be supplied upon request.
- Virtually any shape or pattern is possible taking your design from concept to reality.



# MORE CUSTOM DESIGNS AVAILABLE UPON REQUEST

stellarcraftmetals.com

763-777-8087

sales@stellarcraftmetals.com